### EMT-60-HL

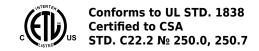
# Magnetic


Outdoor Black Powder Coated Steel Enclosure

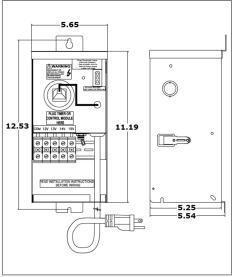
Multi Tap: **12-15VAC**Total Wattage: **60W max**Input Voltage: **120V 60Hz** 

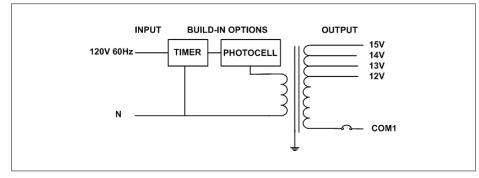












#### **Transformer**

Temperature class B(130°C)

Input leads: Line cord

Output leads: Terminal Block

Magnetic manually reset secondary breaker 7A

Timer and photocell build in options

# Housing

The actual transformer 60W is encapsulated in the enclosure The enclosure is Black Powder Coated Steel, NEMA 3R rated Wiring compartment has 4 knockouts sizes for 3/8 inch screw cable connectors

Enclosure Temperature does not exceed 75°C at 45°C ambient and fully

loaded

Dimensions (inch): H = 11.19, W = 5.65, D = 5.54

Weight (LBs): 1.15

### **Electrical Parameters**

Input Voltage:	120V 60Hz
Max. input current at full load	: 0.63A
Output voltage without load:	12.4/ 13.4/ 14.1/ 15.4VAC
Output voltage fully loaded:	11.4/ 12.4/ 13.3/ 14.3VAC
Max. Total Wattage:	60W
Max. Output Current:	5/ 4.6/ 4.3/ 4A
Efficiency:	90%
Load regulation:	0.09%

Mailing Address: 646 Flinn Ave. Unit B, Moorpark , CA 93021 Tech support: Arik Nirenberg phone: 818-904-3309 Fax: 818 904 3327 info@emcod.com techsupport@emcod.com