EMT-150-SSH

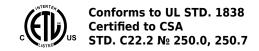
Magnetic

Outdoor Stainless Steel Enclosure

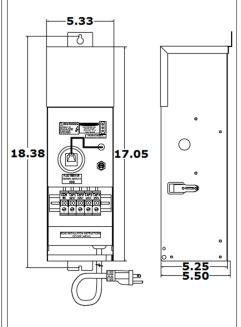
Multi Tap: 12-15VAC
Total Wattage: 150W max
Input Voltage: 120V 60Hz

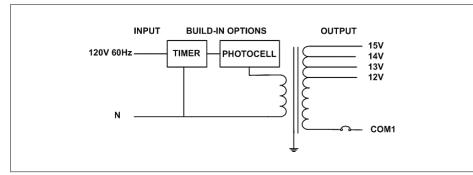












Transformer

Temperature class B(130°C)

Input leads: Line cord

Output leads: Terminal Block

Magnetic manually reset secondary breaker 12.5A

Timer and photocell build in options

Housing

The actual transformer 150W is encapsulated in the enclosure

The enclosure is Stainless Steel, NEMA 3R rated

Wiring compartment has 4 knockouts sizes for 3/8 inch screw cable

connectors

Enclosure Temperature does not exceed 75°C at 45°C ambient and fully

loaded

Dimensions (inch): H = 17.05, W = 5.33, D = 5.5

Weight (LBs): 1.66

Electrical Parameters

Input Voltage:	120V 60Hz
Max. input current at full load	: 1.25A
Output voltage without load:	12/ 13.2/ 13.9/ 15.1VAC
Output voltage fully loaded:	11/ 12.2/ 13/ 14VAC
Max. Total Wattage:	150W
Max. Output Current:	12.5/ 11.5/ 10.7/ 10A
Efficiency:	90%
Load regulation:	0.08%

Mailing Address: 646 Flinn Ave. Unit B, Moorpark , CA 93021 Tech support: Arik Nirenberg phone: 818-904-3309 Fax: 818 904 3327 info@emcod.com techsupport@emcod.com