# EMT-600-SSH-220EU

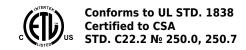
## **Magnetic Dimmable**

Outdoor Stainless Steel Enclosure

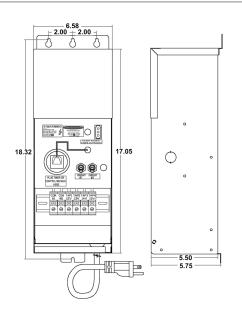
Multi Tap: 12-15VAC
Total Wattage: 600W max
Input Voltage: 220V 50Hz

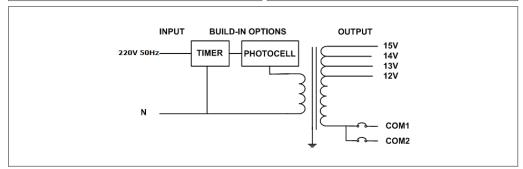












#### Transformer

Dimmable with any LV magnetic dimmer as long as you cover dimmer's min load.

Temperature class B(130°C) Input leads: Line cord Output leads: Terminal Block

Magnetic manually reset secondary breaker 25A per circuit

Timer and photocell build in options

## Housing

The actual transformer 600W is encapsulated in the enclosure

The enclosure is Stainless Steel, NEMA 3R rated

Wiring compartment has 6 knockouts sizes for 3/8 inch screw cable

connectors

Enclosure Temperature does not exceed 75°C at 45°C ambient and fully

loaded

Dimensions (inch): H = 18.95, W = 6.58, D = 5.75

Weight (LBs): 28

### **Electrical Parameters**

Input Voltage:	220V 50Hz	
Max. input current at full load:	5A	
Output voltage without load:	12/ 13.2/ 14/ 15.1VAC	
Output voltage fully loaded:	11.3/ 12.5/ 13.1/ 14.4VAC	
Max. Total Wattage:	600W	Max. per circuit: <b>300W</b>
Max. Output Current:	<b>25/ 23/ 21/ 20A</b> per circuit.	
Efficiency:	93%	
Load regulation:	0.04%	

Mailing Address: 6925 Eton Ave. Canoga Park, CA 91303 Tech support: Arik Nirenberg phone: 818-904-3309 cellphone: 818-269-4091 Fax: 818 904 3327 info@emcod.com techsupport@emcod.com