EMT-600-SSH-220EU

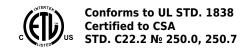
Magnetic Dimmable

Outdoor Stainless Steel Enclosure

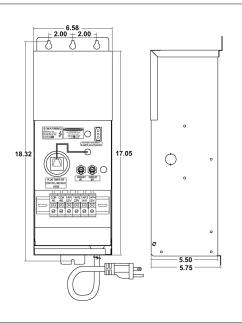
Multi Tap: 12-15VAC
Total Wattage: 600W max
Input Voltage: 220V 50Hz

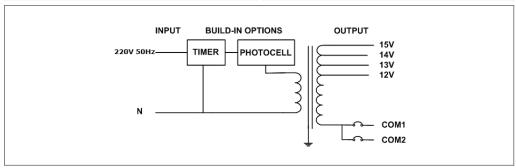












Transformer

Dimmable with any LV magnetic dimmer as long as you cover dimmer's min load.

Temperature class B(130°C) Input leads: Line cord Output leads: Terminal Block

Magnetic manually reset secondary breaker 25A per circuit

Timer and photocell build in options

Housing

The actual transformer 600W is encapsulated in the enclosure

The enclosure is Stainless Steel, NEMA 3R rated

Wiring compartment has 6 knockouts sizes for 3/8 inch screw cable

connectors

Enclosure Temperature does not exceed 75°C at 45°C ambient and fully

loaded

Dimensions (inch): H = 18.95, W = 6.58, D = 5.75

Weight (LBs): 28

Electrical Parameters

Input Voltage:	220V 50Hz	
Max. input current at full load:	5A	
Output voltage without load:	12/ 13.2/ 14/ 15.1VAC	
Output voltage fully loaded:	11.3/ 12.5/ 13.1/ 14.4VAC	
Max. Total Wattage:	600W	Max. per circuit: 300W
Max. Output Current:	25/ 23/ 21/ 20A per circuit.	
Efficiency:	93%	
Load regulation:	4%	

Mailing Address: 15545 Cabrito Rd. Van Nuys, CA 91406 Tech support: Arik Nirenberg phone: 818-904-3309 cellphone: 818-269-4091 Fax: 818 904 3327 info@emcod.com techsupport@emcod.com